

Trajnostni razvoj kmetijstva in turizma na čezmejnem Krasu Sviluppo sostenibile dell'agricoltora e del turismo nel Carso transfrontaliero

AGROTUR II Simpozij Akademija o teranu/Accademia di Terrano Grad Štanjel/II castello Štanjel 8. 11. 2018

















Spremljanje bolezni in škodljivcev v kraških vinogradih v letniku 2018 Lo scouting delle malattie e dei parassiti nei vigneti del Carso nel 2018

Giovanni Bigot, Giacomo Nunin

Perleuve srl



















ACTIVITY GOALS

- to collect useful data (phenological stages, presence of diseases and pests) to help farmers take the right decisions to manage their vineyards
- to verify the efficacy of suggested actions
- to identify new potential threats to local viticulture







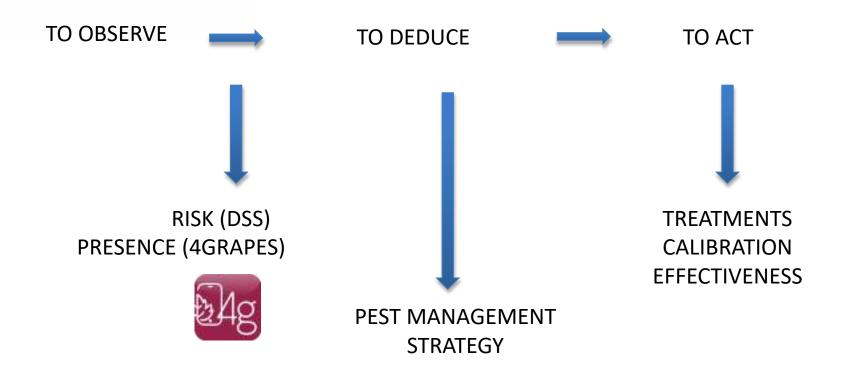








Perleuve WORKING METHOD



















>

 \mathbf{C}

S

 $\mathbf{\Omega}$



Weather data and forecast \rightarrow Weather stations





Decision support systems (DSS) \rightarrow vite.net

App 4grapes → Scouting (phenological stages, diseases, pests)

















>

 $\mathbf{\mathcal{L}}$

S

 \mathbf{m}

WEATHER DATA

		Tieres	Presigilation		Temp		10.44	Vania a De		
			#105, %s		Mix 10	Hou TE		Beeriakes (Well here/h
	versell LE	a	- 17	3,8	18	-17.2		ation.	1.10	4.5
					364	353	00.	3000	30	47
				1.0	18.8	200	64	0000	2	.2,9
	1			9.4	15.1	11.0	64	midenati	-00	11,8
A DESCRIPTION OF A DESC	l Witt n		1 14	8.0	35.8			20,00		3.8
1291101222222222222	1111111111111	1111	12021	4.2	16.2	27,9	-	mid-sec.		11,9
				5.2	34,8	26,8		-	1.00	:17

	Ra	in (mm)	Mean	Tmin (°C)	Mean	Tmax (°C)	Leaf wetness (hours)		
Month	Rubbia - ITA	Krajna Vas - SLO	Rubbia - ITA	Krajna Vas - SLO	Rubbia - ITA	Krajna Vas - SLO	Rubbia - ITA	Krajna Vas - SLO	
April	72,0	71,9	10,4	10,6	21,0	20,0	116,0	153,0	
May	74,6	70,8	14,4	15,2	24,9	24,1	168,0	133,0	
June	104,1	53,9	16,4	14,9	27,3	25,3	113,0	125,0	
July	54,8	84,3	18,6	17,0	29,6	28,4	137,0	147,0	
August	83,1	105,8	18,7	18,9	30,9	30,8	82,0	93,0	
September	41,1	48,6	14,8	14,1	25,6	25,2	142,0	183,0	
October	113,1	105,7	11,6	12,0	20,4	20,3	172,0	170,0	
Sum/mean	542,8	541,0	15,0	14,7	25,7	24,9	930,0	1004,0	

















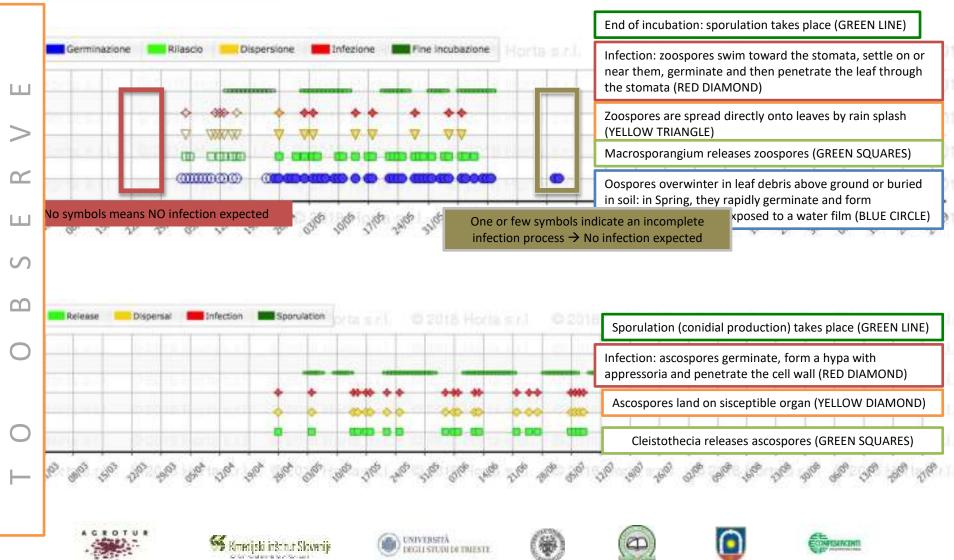
PHENOLOGICAL DEVELOPMENT

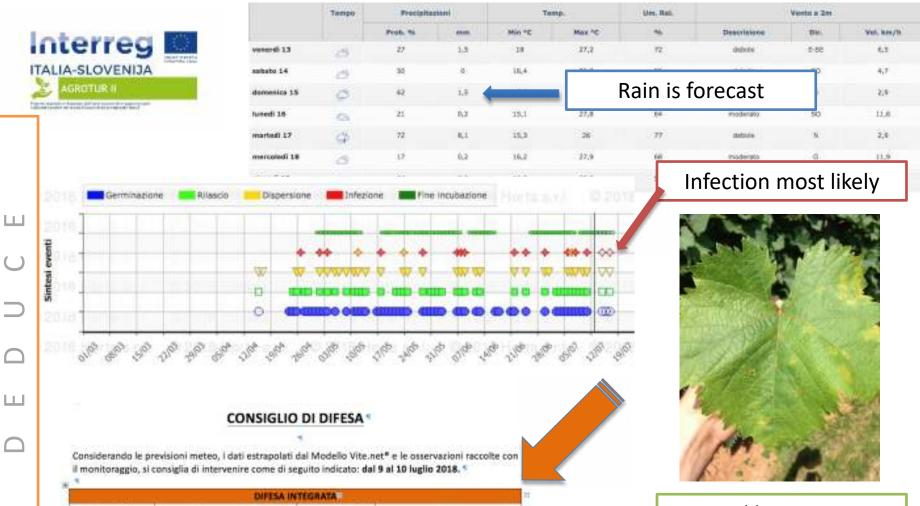






HOW TO READ THE DSS CHART





Weekly scouting: infection found in the vineyards








Sostanza attiva ¹¹	Dose (kg o L/ha)	No. 1 and 1
and a second product of	Dose (kg o L/na)	Note ¹¹
lame metallo da idrossido o niscela idrossido-ossicioruro o politiglia bordolese''	0,4 (rame metallo) ¹¹	Preferire rame da idrossido nel caso di infezioni in atto
	=	
Zolfo bagnabile=	3:-	2
	riscela idrossido-ossicioruro o poltiglia bordalese''	niscelo idrossido-ossicioruro o poltiglio bordolese II =

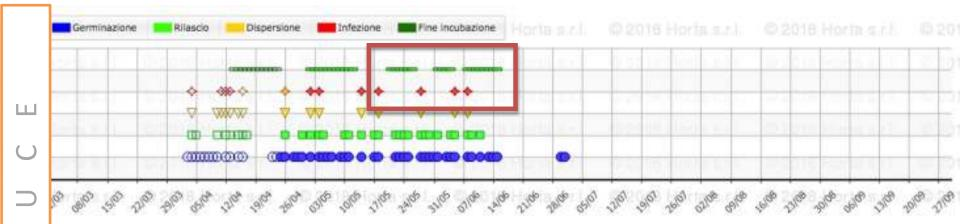








DSS vs. FIELD



Primary infections - San Michele								
DSS: infection	DSS: sporulation	ing (spot on leaves)						
02-May	from 2-May to 12-May	/						
04-May	from 2-May to 12-May	/						
14-May	from 21-May to 26-May							
18-May	from 21-May to 26-May		24-May					
28-May	from 1-June to 4-June		30-May					
05-Jun	from 8-June to 15-June		06-Jun					
08-Jun	from 8-June to 15-June		12-Jun					



 \square

 \square













 \vdash

 \bigcirc

4

 \bigcirc

 \vdash

FIELD BOOK

Date	Desease		Farming system	# of days between treatments	Active ingredient	Dose (kg/ha)	Cu (kg/ha)	Rain (mm) between treatments	ввсн
11-Jun	Peronospora	1	IPM	7	Zayamide + Cu	0,17	0,4	1	73
11-Jun	Peronosabra	1	Organic	1	CV		0,5	7	73
19 Jun	Peronospora	2	IPM	8	Zoxomide + Cu	0,17	0,4	14,8	75
18-Jun	Peronospora	2	Organic	1	Ων		0,5	14,8	75
28-Jun	Peronospora	2	IPM	10	Mandipropamide + Cu	0,15	0,4	48,5	77
26-Jun	Peronospora	3	Organic	8	Ćv		0,4	48,5	77
lut-e0	Peronospora	4	IPM	10	(v		0,4	22,5	79
09-Jul	Peronospora	4	Organic	12	Cu		0,4	22,5	79
18-Jul	Peronospora	5	IPM	9	ŵ.		0,3	22,5	79
18-Jul	Peronospora	5	Organic	9	CU		0,3	22,5	79
27-Jul	Peronospora	6	IPM	9	- Ci/		0,3	6,9	79
27-Jul	Peronospora	6	Organic	9	£V.		0,3	6,9	79
09 Aug	Peronospora	7	IPM	12	Cν		0,2	7,9	82
09-Aug	Peronespera	2	Organic	12	CV		0,2	7,9	82

Cu_{tot} (IPM) =2,4 kg/ha

Cu_{tot} (ORG) =2,6 kg/ha

Date	Desease		Farming system	# of days between treatments	Active ingredient	Dose (kg/ha)	Rain (mm) between treatments	BBCH
11-Jun	Oidio	1	IPM	1	Cyflafenamid	0,025	1	73
11-Jun	Oidio	1	Organic	9	Zolfo	3	1	73
19 Jun	Oidia	z	IPM	8	Tofloxystrobin	0.075	14,8	75
18-Jun	Oidia	2	Organic	7	2olfo	з	14,8	75
28-Jun	Oidia	3	IPM	10	Quinoxyfen	0.027	-48,5	77
26-Jun	Oidio	3	Organic	8	Zalfa	3	48,5	77
09-Jul	Oidio	4	IPM	10	Qainoxyfen	0.027	22,5	79
09-Jul	Oidio	4	Organic	12	Zolfo	3	22,5	79
18-Jul	Oidia	5	IPM	9	Zolfo	2.5	22,6	79
18-Jul	Oidió	5	Organic	9	Zalfo	2,5	22,6	79
27-Jul	Oidio	5	IPM	9	Zolfo	7	6,9	79
27-Jul	Oidia	6	Organic	9	Zolfo	2	6,9	79
Post harvest	Oidia	7	All	1	Ampelomyces quisqualis	0,05	1	91





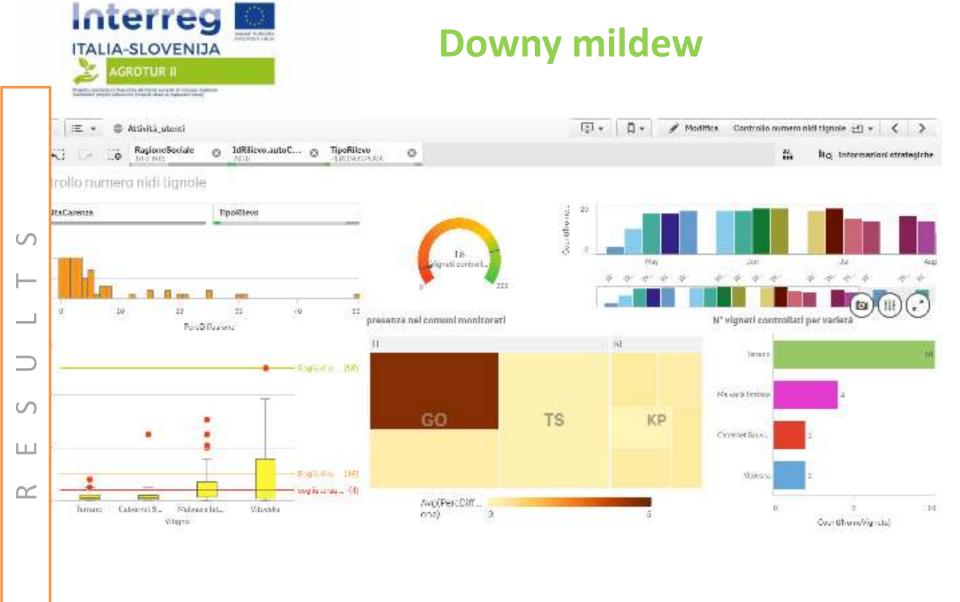




*

















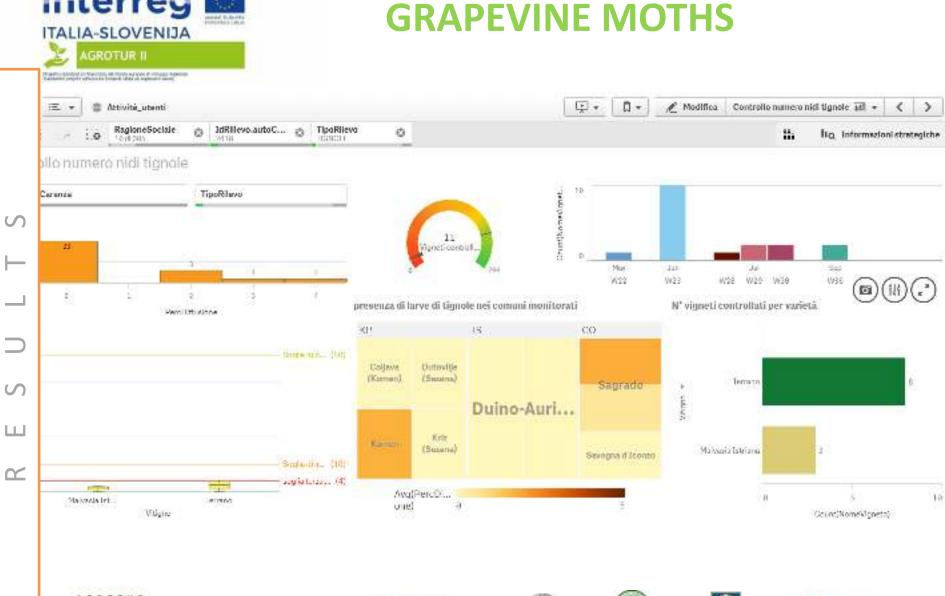






Powdery mildew





AGROTUR

Interreg



UNIVERSITÀ DEGLI STUDI DE TRIESTE











CONCLUSIONS

- Season 2018: low pressure of diseases in the majority of Carso region
- No insecticide treatment needed against grapevine moths
- High risk/pressure areas: San Michele, Krajna Vas
- Good yields and quality















Trajnostni razvoj kmetijstva in turizma na čezmejnem Krasu Sviluppo sostenibile dell'agricoltora e del turismo nel Carso transfrontaliero

Hvala za pozornost. Grazie per l'attenzione.















