





European Union European Regional Development Fund

Organic Sector in the North-West Region of Romania in national and European framework

North-West Regional Development Agency













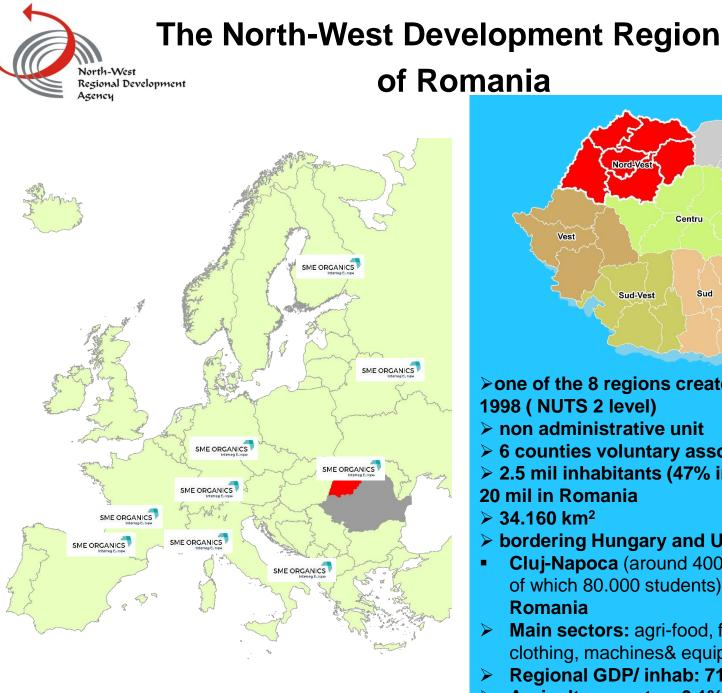


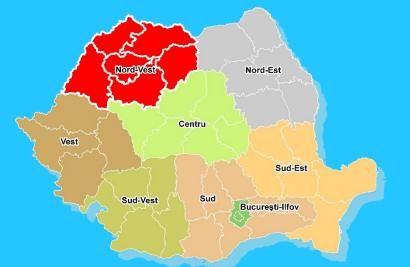












SME ORGAN

Interreg Europe

>one of the 8 regions created in Romania in 1998 (NUTS 2 level)

- > non administrative unit
- 6 counties voluntary association
- > 2.5 mil inhabitants (47% in rural areas) from
- 20 mil in Romania
- > 34.160 km<sup>2</sup>
- bordering Hungary and Ukraine
- Cluj-Napoca (around 400.000 inhabitants, out of which 80.000 students), 2<sup>nd</sup> biggest city in Romania
- Main sectors: agri-food, furniture, ITC, clothing, machines& equipment
- Regional GDP/ inhab: 7100 euro (2015)
- Agriculture sector: 6,1% from Regional GAV







ESTABLISHED in 1998 as a public utility NGO, under the provisions of the Regional Development Law and governed by the North-West Regional Development Council

**OBJECTIVES:** Diminishing regional disparities Contributing to the sustainable social and economic development of the region Enhancing internal, interregional, European and international cooperation.

#### MAIN OFFICE in Cluj-Napoca (Cluj county) and 5 BRANCH OFFICES in the major cities of each county

# OVER 100 EMPLOYEES DEALING WITH: Regional planning Providing services for regional development Regional planning Stimulation of investments Cooperation and partnerships Implementation of EU funded Programmes Implementing Authority for Phare ESC Programme 2000-2006 Intermediate Body for the Regional Operational Programme for 2007-2013 and 2014-2020 Intermediate Body for the Sectoral Operational Programme for 2007-2013

# **SME Organics actions in NW Region**



- LOCAL STAKEHOLDERS GROUP 35 representative organisations: public authorities/ agencies, schools, universities & research, clusters, agri-food associations, including organic, organic SMEs
  - 3 meetings so far, 6 study visits, consultation and inputs on the Regional diagnosis and draft OAP
- OFF Regional Diagnosis, in national and European context
- Dissemination event: oct 2017, 250 participants – within Organic Farmers National Conference (Bioterra Association)
- Draft OAP: aims, objectives, actions







SME ORGANICS

Interreg Europe





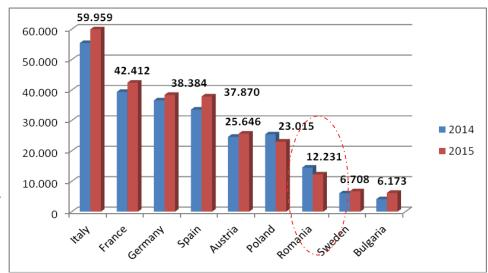


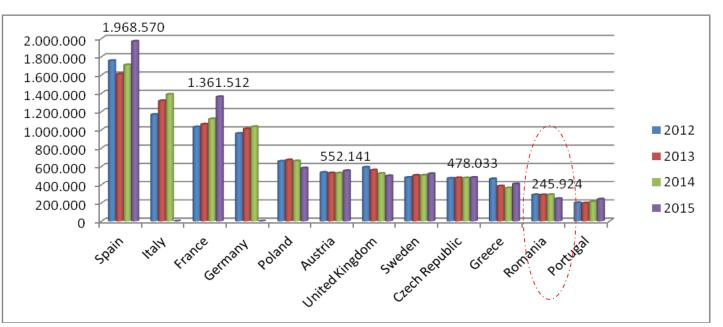
# Romania OFF in European framework



### In GLOBAL/ EUROPEAN CONTEXT

- Romania: 11<sup>th</sup> at certified farmland in EU including conversion
  - just 2% from total farmland ha in Ro
- **<u>Romania: 7<sup>th</sup> place at organic operators in EU</u>** but much more fragmented than in Western countries)







# **Organic Sector in Romania**

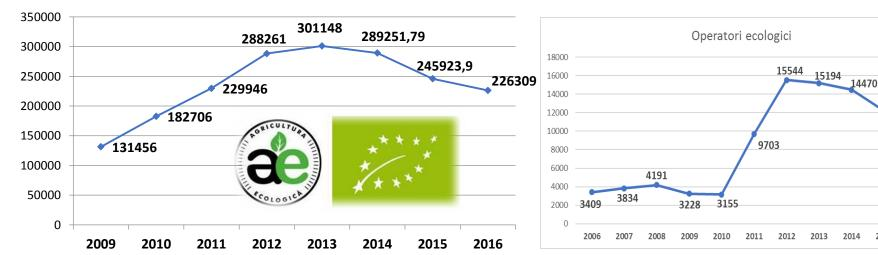


- **increase of organic farmland** 2,5 times from 2009 untill 2013

- decrease of organic farmland by ¼ from 2013 to 2016
- 226.309 organic ha in 2016 – 2,1% from total Romanian farmland - 1% 10 years ago)

largest organic farmland in Romania are cereals/crops (30% wheat, 17% mais, increasing) meaning 33% of organic farmland, followed by meadows (permanent crops) by 31% and industrial crops by 21% (sunflower, soy, rape)
228.187 organic livestock in 2015: 50% poultry, 37,5% sheep, 13% cows/cattle, 2,5% goats. 80.000 organic family bees

#### **Organic farmland in Romania**



#### (hectars, including conversion)

- increased number of organic operators until 2012 (increase by 5 times from 2010)
- decrease bw 2013-2016: certification cost, compulsory annual registration, ending the multi-annual payment schemed, multicontrols, bureaucracy

- **10.562 organic operators in 2016** - 95% producers; 160 processors, 244 traders, 35 exporters and 26 importers

#### **Organic operators in Romania**

2016

12231

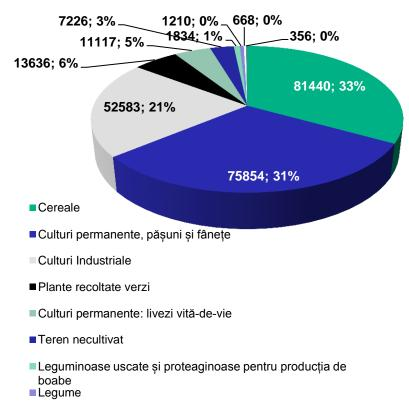
2015

10562





- 19.000 ha certified and in conversion in 2016 (8% from organic ha in Ro; 1,5% from total regional farmland) decrease by 35% from 2014 (29.183 ha) out of which certified farmland halved from 20.656 ha in 2014 to 11.253 ha in 2016
- **30% is covered by crops for food industry (half in SM),** the rest being represented by arable land, grassland, permanent meadows, including provenders for animal food



- Plante tuberculifere și radacinoase
- Alte culturi pe teren arabil

- 3261 organic operators in 2016 (27% from

Ro), out of which 133 SMEs (just 3%, but

increasing from 72 in 2014) - 97% individual

operators, A.Ph.P. (the biggest fragmentation in EU!)

- no. of operators slightly decreasing in 2016 compared to 2015 și 2014
- 45.500 organic livestock (0,43% from the total regional livestock), 60% sheep (30% din Ro).

#### **TYPES OF OPERATORS**

- 3167 producers
- 18 wild flora
- 29 processors (just 6 in 2014)
  - 34 traders (just 5 in 2014)
  - 11 exporters (1 in 2014, 3 in 2015)
- 2 importers



## Main organic products in the NW Region




#### The largest organic cultures in the NW Region:

• **Plum and apple orchards** (1131 ha plums, out of which half in SM and 681 ha apples)

- Cereals/crops (mais 640 ha out of which 1/3 in SJ, common wheat comun 539 ha out of which 1/2 in SM, spelta/ raw wheat 273 ha, soy 520 ha most in SM, oat 143 ha)
- nuts/fers (291 ha)
- seabuckthorn (168 ha)
- sunflower (117 ha)
- vineyards (111 ha, in BH and CJ)
- wild flora (medicinal and aromatic plants, spices, wild flowers- 142 ha, out of which 2/3 in SM

#### Very few organic processed products: milk, yogurt, kephir, juices (apple, sea buckthorn),e, honey, pollen, quin bee milk, oil, ulei, flour, cereal bars



\*crops only are represented, without the ones for animal feed provender







European Union European Regional Development Fund

# Thank you!

https://www.interregeurope.eu/smeorganics/





Ioana Dragoş Project Manager

ioana.dragos@nord-vest.ro 0755777039

North-West Regional Development Agency Calea Dorobanților nr. 3, Cluj-Napoca Tel 0264-431550; Fax 0264-439222 www.nord-vest.ro