





# **FACTSHEET - PSKOV, RUSSIA**

# **City Facts**



Pilot area edged in red

### City of Pskov

Size city area 95,6 km²
Population 209 840
Unemployment rate 0,69 %
Average annual temp 5.9°C
Population growth 0,6 %

### Pilot Area, Old City of Pskov

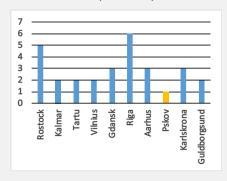
Size pilot area 4,92 km² Population 15 600

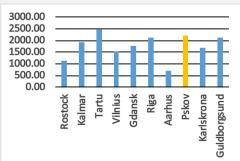
## Comparisons with other cities

- Highest population density among CMM cities
- Smallest number of public transport modes

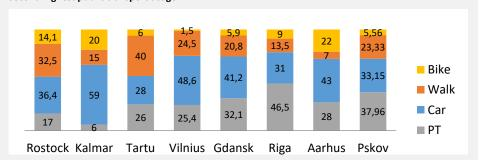
# City level

### Smallest number of public transportation modes and second highest population density





### Second highest public transport usage



# **City Level**

### **Success Factors**

Pskov has the second **highest share of Public Transport (PT)** users in its modal split among all CMM cities. This information was created from the results of three surveys with 855 responses in total.

### Reasons:

- Pskov is the smallest CMM city in terms of area (km²). It also has a more than average high population size, making it **the CMM city with the second highest density**. Even though the public transportation system of Pskov currently comprises buses as the means of transportation, it has the capacity to reach 37,96 % of the passenger trips already.
- During expert interviews that were carried out within the CMM tasks 'preparatory analysis' it turned out that the awareness that there is too much private car traffic in the city is already existing. Therefore people might choose PT instead of using the private car.

# **Challenges**

Pskov has the **highest car ownership rate** among all CMM cities.

### Reasons:

- Despite the high percentage of residents using PT, alternatives to private car use are few.
- Walkability in Pskov remains low and lots of improvements must be made to the pedestrian infrastructure. Even though some improvements of the cycling infrastructure were made, there is still a lot of room for improvement. Pskov has for example the shortest length of Bike lanes.







# **Mobility Management**

There are good pre-conditions for implementing mobility management in Pskov. City officials and certain groups of inhabitants expressed a strong interest in increasing sustainable transportations modes. A lot of activities and investments have been done to improve the cycling conditions. Also, educational institutions are very interested in reducing private car usage. However, there are factors limiting these efforts such as the perception of parts of the populations that active transportations modes are belonging to low-income segments of the population, the perceptions that active modes can only be uses during good weather conditions and that it is not very safe and that public transportation is not Also the city hudget is limited.

Despite, existing political and financial threads, Pskov sees a range of opportunities to implement mobility management in the Pilot Area:

- 1. Creation of a traffic management centre.
- 2. Creation of a Public Council for Development of Cycling on a participatory basis.
- 3. Carrying out activities in schools, encouraging the use of bicycles and public transport, informing about the skills of safe behaviour on the road. Creation of map-schemes of cycling and pedestrian routes.
- 4. Increase coverage in the media and on the official websites of the Pskov questions concerning the development of cycling and active lifestyles, support for the Car Free Day event.
- 5. Limitation of the possibility of parking in the central part of the city by developing a system of paid parking.

# **Multimodality Indicators Ranking**

# Pskov Red and the state of the

# Rank Multimodality = Conclusion = Category

Compared to the other CMM cities Pskov currently has high potential to improve multimodality and mobility management conditions. It has the status of a:

Start-Up City

Scale-Up City

**Lighthouse City** 

This factsheet was compiled by TU Berlin within the framework of the preparatory analysis works undertaken in CMM. It is based on the information provided by the CMM partner cities.

# **City Level**

# **Additional Observations**

- The question on the willingness to change to more sustainable mobility modes shows the local population's strong eagerness to change under certain conditions. Those mainly consist of needs for better infrastructure for pedestrians and cycling. The potential is hence very high, especially with such a high density and small area.
- The two major employers in Pskov are public administration (16,7 % of total employees in Pskov) and manufacturing industries (16,3%).
- Out of the total 95,6 km² area of Pskov, there is 14,4 km² residential areas and 10,02 km² production zones.

### More quick facts on pilot area

- The pilot area is the historic city center.
- "Krom" a medieval fortress built in the 13th century.
- Oldest Functioning Russian monastery