



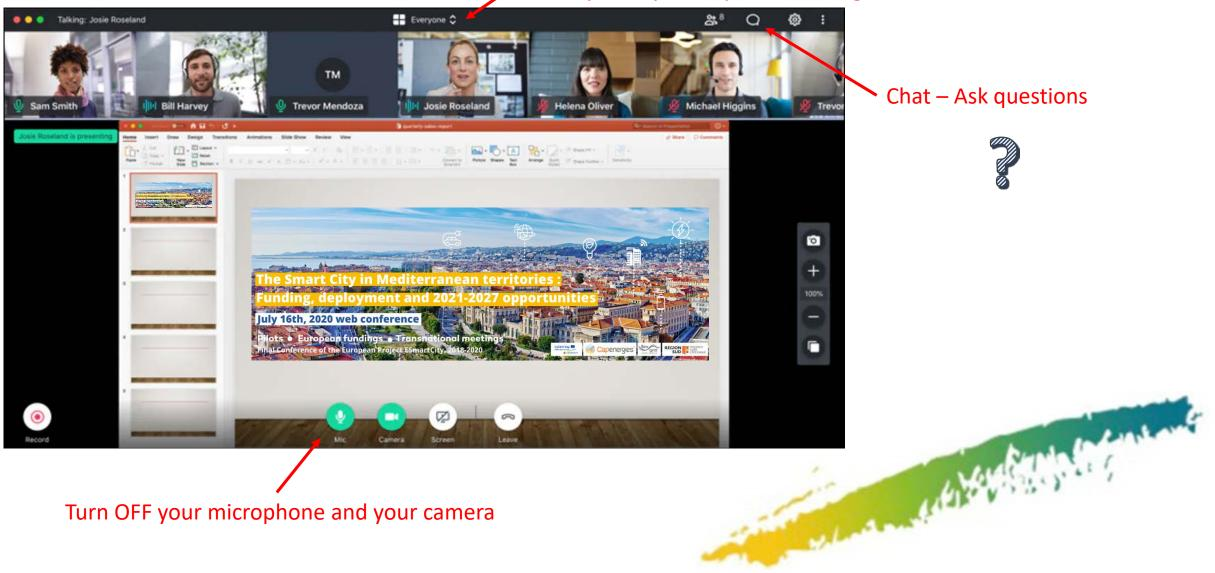


# GoToMeeting Functionalities





Chose your layout: Speaker Talking/Intervenant



Chat – Ask questions



Turn OFF your microphone and your camera



# ESmartCity - Final Conference

Enabling Smarter City in the MED Area through Networking





























Enhancing Community
Resilience through Energy
Efficiency: Good practices
and future MED project
opportunities for territories,
university and industry



# Welcome Speech





Anne-Marie Perez
Chief Executive Officer
Capenergies
France



# Aix-en-Provence







Aix-en-Provence City center



The Camp innovation center

# Welcome Speech





Anne-Marie Perez
Chief Executive Officer
Capenergies
France



# Introduction & event opening







## Iris Flacco

Manager of Department of Energy Policy, Air Quality, National Environmental Information System and Mining Resources of the Territory, Abruzzo Region, Italy

**Lead Partner of ESmartCity Project** 









#### ....Premise

- Thanks to all project partners for the great job carried out in the framework of Esmartcity project
- Reflection on the state of global emergency due to Covid-19 and post Covid restart
- Use of lesson learnt from Esmartcity project









## **Esmarcity project - funded by the INTERREG MED programme**

## **The Challenge:**

A city is smart when investments in human and social capital and traditional and modern communication infrastructure fuel sustainable economic growth and a high quality of life, with a wise management of natural resources through participatory governance.

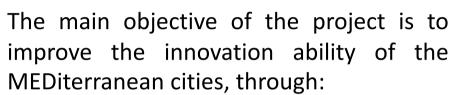
Duration: 30 months (01/02/2018-31/07/2020)

Project budget: 2,5 million euro









- the creation of the innovation ecosystems involving Citizens, Businesses, Research and University and Public Authorities
- the application of the Smart City concept which transformed digital technologies into better public services for citizens, better use of resources and less environmental impact.













## Partnership:

#### 4 Territorial Authorities,

Regione Abruzzo (IT) LEAD PARTNER
Western Greece Region(GR)
Città metropolitana di Milano (IT)
City Development Agency East Sarajevo (BH)

#### 3 research institutes/universities

Politecnico di Milano(IT) Athena Research and Innovation Center (GR) Inria - Rhône-Alpes Isère (FR)

#### **3 Energy Agencies**

Energy Agency of Granada (SP)
Energy and Environment of Arrábida (PT)
Capenergies - Aix en Provence (FR)







**Smart Cities** 

Information and Communication Technologies
Internet of Things

**Improving City Innovation Capacity** 

**Quadruple Helix** 

**Pilot Testing** 

**Better Services for the Citizen** 

**Less Environmental Impact** 

**New Employability and Living Scenarios** 

**Innovation Policy Change Recommendations** 

To achieve this objective, the project involves also the executions of **pilot interventions** using ICT technological infrastructures to provide specific applications and services to the citizens of the area of the energy efficiency and intelligent public lighting.

Charles Market Market St.





Pilot deployments with reference to **energy efficient buildings** include the following regions and localities:

- Western Greece (EL): Patras, Messolonghi, Pyrgos
- Lisbon (PT): Palmela, Setubal, Assembra
- Lombardy (IT): Milano

Pilot deployments with reference to **smart public lighting** include the following regions and localities:

- Abruzzo (IT) : Pescara
- Auvergne-Rhône-Alpes (FR):Lyon
- Andalusia (ES) :Huetor Tajar
- Bosnia and Herzegovina :East Ilidza

### **PILOT Project**

Among its Esmarcity activities 9 pilot projects has been implemented in the project partners areas, focused on on two different themes: **energy efficient buildings and smart public lighting.** 

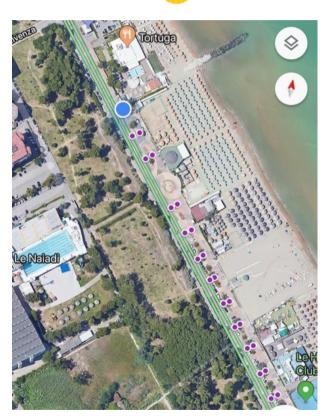












### Pilot project in Pescara

Abruzzo The Region has promoted the realization of a project in the city of Pescara, aimed at developing energy efficiency of public lighting through innovative technologies capable of reducing consumption and at the same time detecting environmental factors (wind, air, fine dust and smog level).





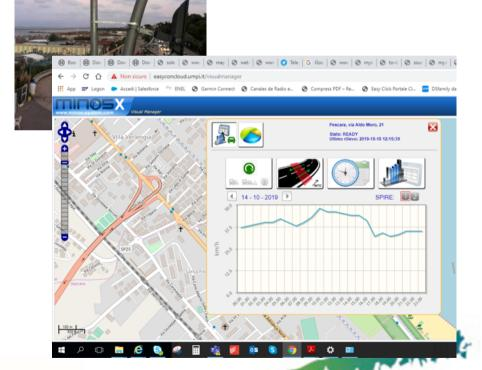


### Pilot project tin Pescara

#### In detail:

- 25 lighting poles with a remote control unit for each light point, which allows the management of the lamp and the connection to other light points
- data collection unit of the sensor and light points network, which allows dialogue with the control management center
- 1 weather station for measuring meteorological parameters, solar and ultraviolet radiation
- traffic analysis devices for adaptive lighting management
- surveillance cameras operating with PLT devices









### **Capacity Building events**

In the framework of the project Regione Abruzzo organized and joined capacity building events, disseminating the project among international, national, regional and local puplic autoritiehs, businnes, SMEs and general public such as

- Assembly of european regions plenaries 25th September 2019
- Urban Promo Torino November 2019 : " Overcoming barriers to living: cities accessible to evervone "
- Cop25 Madrid 5th December 2019: " Sustainability, adaptation and resilience - The strategy of Abruzzo, Marche and Umbria regions - Case study: Interreg Med Esmartcity project with focus on the Pescara pilot project "





(Asipress) - Pescara 5 die. zu19 - La Regione Abruzzo e protagonista alla Conterenza delle Parti della Convenzione delle Nazion.

Unite sui Cambiamenti Climatici (COP25) in fase di svolgimento a Madrid. In occasione dell'evento mondiale, oggi, nel padiglione Unite sui Campiamenti Camasci (COPZ5) in rase di svolgimento a Maono, in occasione ueli evento mondiale, oggi, nei padiglic Italiano del Ministero dell'Ambiente, sarà presentata la strategia regionale di adattamento ai cambiamenti climatici e sviluppo naliano del Ministero dell'Ambiente, sara presentata la strategia regionale di adattamento al campiamenti cimatici e sviruppo sostenibile elaborata dalla Regione. Nel corso dei lavori verrà illustrato il progetto di cooperazione interreg Med "Esmartcity", miras sostenibile elaborata dalla regione. Nel corso dei lavon verra illustrato il progetto di cooperazione interreg med "esmartcity", a migliorare le capacità di innovazione delle città nell'area mediterranea attraverso la creazione di ecosistemi innovativi che a migliorare le capacità di innovazione delle città nell'area mediterranea attraverso la creazione di ecosistemi innovativi che colivvolgono cittadini, imprese, università ed enti pubblici. Sarà presentato il progetto pilota, in corso di realizzazione a Pescara, comvolgono cittagini, imprese, universita ed enu pubblici, sara presentato il progeto pilota, in corso di realizzazione a Pescara, figuardante una rete di illuminavione "intelligente" che prevede l'installazione nel centro urbano di nuovi punti-luce a basso consumi. <sub>emparine</sub> care prevente i misramazione nel centro urbano di nuovi puntimode a basso consumo <sup>34</sup> di sistemi di rilevazione di inquinamento atmosferico, della fluidità del traffico e sistemi di alla Regione Abruzzo nell'attività di partecipazione alle e governare i cambiamenti climatici anche - cod.42785 (05/12/2019

energetico, alta efficienza illur sicurezza per i cittadini (vider Servizio Energia della Regio nuove politiche di sostenibil attraverso l'utilizzo di tecno 12:01:20)

Ministero dell'Ambiente e della Tutela del Territorio e del Mare era in diretta.

Live From #COP25: We are joined by Iris Flacco discussing climate strategies and best practices of Abruzzo region Any questions for her? Drop them in the comments... Altro...





Guarda insieme agli amici o con un gruppo









### **Capacity Building events**

- Pescara 19th December 2019 (Organized by CNA Abruzzo (SME fedaration): "Esmartcity - Networks for sustainability: from fashion to transport, business-friendly smart cities»
- National workshop 11th June 2020: "
   Towards Regoinal Action Plan on
   Green Public Procurement "









# THANK YOU VERY MUCH FOR YOUR ATTENTION!

Iris Flacco iris.flacco@regione.abruzzo.it
Laura Antosa laura.antosa@regione.abruzzo.it
Chiara Barchiesi chiara.barchiesi@regione.abruzzo.it
Alessandra Santini alessandra.santini@regione.abruzzo.it

ww.regione.abruzzo.it





Esmartcity Working and Living Scenarios

https://www.youtube.com/watch?v=cyRa8g7XnLc

Youtube channel of the ESMARTCITY MED Project





























MED local pilot experimentations results on smarter public lighting and efficient public buildings







Adrijana Rac, Project Coordinator City Development Agency East Sarajevo Bosnia





# Smarter public lighting in ESMARTCITY





## Pescara, Italy

• Public Streets



## Lyon, France

University Campus



## Huetor Tajar and Argon, Spain

• Sport centers + public



East Ilidza, Bosnia and Herzegovina

**Public Streets** 







## Pescara, Italy



## Variables about lighting system:

- energy parameters (active, reactive energy and frequency),
- voltage and current parameters on 3 phases,
- power consumption parameters.

## Variables about smart system:

- traffic analysis parameters (vehicle speed, counting and type),
- environmental parameters (temperature internal and external, humidity internal and external, wind speed, wind direction, atmospheric pressure, rain parameters and other parameters).









## No actual control of the lighting system



These devices can only monitor the environment to help and decide the relevance of installing a smart lighting system.

## Variables measured:

Presence, luminosity, sound level, temperature, humidity, air pressure







## Huetor Tajor, Spain



 Change of municipal sports ground lighting with energy efficiency and managed through a remote management software.

## Variables measured:

- Measurement of PM, Temperature and Relative Humidity.
- Air quality qualitative index.
- Count of the number of people going into and out of the sports facilities, and occupancy.







## Agron Municipality, Spain

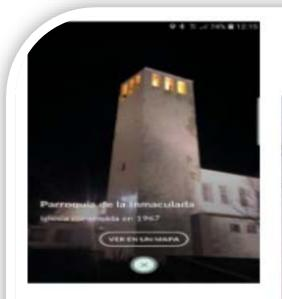


 Change of part of the existing public lighting, in the church area and on the main streets, with energy efficiency and night sky protection criteria, managed through a remote management software.

### Variables measured:

- Measurement of PM2,5, PM10,
- Temperature and
- Relative Humidity.












# East Ilidza, Bosnia and Herzegovina



- The existing system is enhanced with intelligent light controllers that enable intelligent control of the lamps, remote monitoring and control.
- Variables measured:
- energy consumption and estimates energy savings
- calculates the estimation of number of kilograms of CO<sub>2</sub> saved as an equivalent of the saved energy.
- measurement of air quality by air quality sensor,
   based on PM<sub>2.5</sub> particles level.





## Costs



- The total economic benefits of implementing smart street lighting pilots are 3.855,06€
- Despite the high development costs of the pilots projects due to its small scale and the methodological approaches developed, the global payback time (15 years) amortizes the investment made
  - Half of the procurement processes developed were normal public procurement procedure (50%) and the other half were green procrement

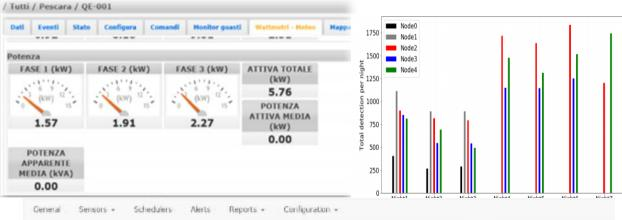


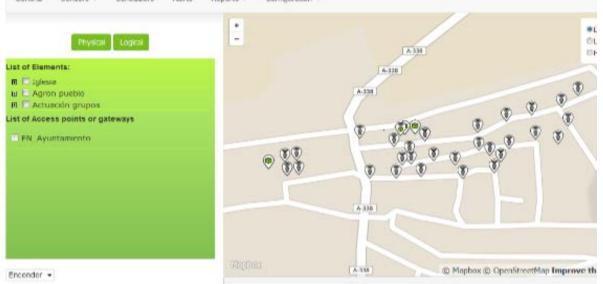




## Technical approach







## The systems installed:

- Are able to support relevant variations in data flow in 70% of the cases;
- Allow new devices or its reallocation;
- Are based on open communication protocols;
- 100% of them deliver all the information needed for new devices implementation;
- Only 20% depend 100% on the communication network for its proper functioning.



# Indicators and control performance

- These pilots cover an illumination area of 16.000 m<sup>2</sup>, and 81 streetlight points.
- It is possible to ensure the good quality of the public lighting reducing the average amount of light (average reduction of 5,18 lux), controlling the amount of light available accordingly to the real needs.
- The reduction of power installed due the conversion to LED bulbs is 10,1 kW. Adding the light control, we obtained savings of 60% of energy consumed.

- Two control strategy where used in street lighting systems. On the one hand, the reduction steps in the light flux according to operating hours, for instance:
  - From 23:00 to 1:00, reduction of 20%
  - From 1:00 to 2:30, reduction of 50%
  - From 2:30 to 5:00, reduction of 30%
- On the other hand, the control of the lighting level according to presence sensors.









COS saved last E months





# Impacts of pilot activities on the involved sites

- It is possible to ensure the good quality of the public lighting reducing the average amount of light, controlling the amount of light available according to the real needs.
- The smart city installations have an enormous potential to be used for educational and training proposals.
- Parameters related to smart light solutions such as light pollution control, sleep quality or level of illumination are well-considered by citizens even recognizing that these effects still have potential for improvement.







## Conclusion



- **Smart City concept** transforms digital technologies into better public services for citizens, better use of resources and less environmental impact by managing more efficient systems integrated in a smart mode (that includes smart metering and additional services).
- If smart cities want to solve city challenges, their best first step is to involve all **stakeholders** in the community (Quadruple Helix) to explore the complexity of the issues they face and involve them in collaborative decision making and future planning of their city.







# Thank you for your attention!

www.esmartcity.interreg-med.eu/



























Luca Ferrarini, Full Professor Politecnico di Milano, Italy









# Local pilots on efficient public buildings

- Smart City Paradigm is largely technology-pushed
- Smart City enabling technologies are mature enough
  - Embedded devices
  - Ubiquitous networking infrastructure
  - IoT
- Esmartcity approach: not to choose a specific technology, but experiment many technologies, better fitting local needs





- Smarter Energy Efficient Building Pilots in:
  - Milan, Italy

• Western Greece







• Milan, Italy



Politecnico di Milano classroom building

Western Greece







- Milan, Italy
  - Politecnico di Milano classroom building
  - Metropolitan City Headquarters + High school

• Western Greece











- Milan, Italy
  - Politecnico di Milano classroom building
  - Metropolitan City Headquarters + High school
- Western Greece
  - Research labs at ISI













- Milan, Italy
  - Politecnico di Milano classroom building
  - Metropolitan City Headquarters + High school
- Western Greece
  - Research labs at ISI
  - Regional buildings of RWG





**POLITECNICO** 

**MILANO 1863** 

Palmela, Setubal and Sesimbra, Portugal



Città metropolitana di Milano



• Smarter Energy Efficient Building Pilots in:

- Milan, Italy
  - Politecnico di Milano classroom building
  - Metropolitan City Headquarters + High school
- Western Greece
  - Research labs at ISI
  - Regional buildings of RWG





- Palmela, Setubal and Sesimbra, Portugal
  - Variety of regional buildings



di Milano



**POLITECNICO** 

**MILANO 1863** 

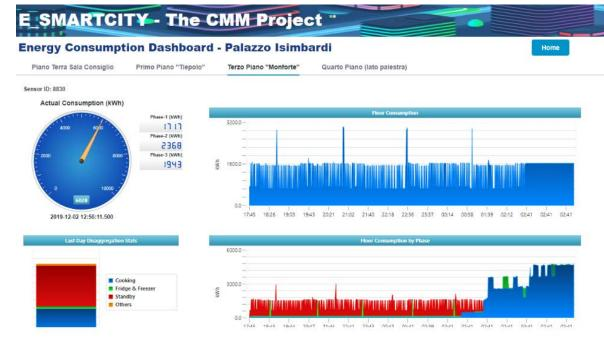


Città Metropolitana Milano, Italy

FBG Temperature Sensor







Città Metropolitana Milano, Italy

#### **Energy Monitoring**

- n. 8 three-phase sensors at the Zappa-Cremona School (4 + 4)
- n. 5 three-phase sensors at Isimbardi Palace + n. 2 single-phase sensors

#### Multi-building Fiber Optic Monitoring

- n. 2 classrooms (5B and 2E) at the Scuola Zappa-Cremona thus configured:
  - n. 2 deformation sensors + n. 1 deformation sensor with thermal sensor + n. 1 external temperature sensor + n. 1 inclination sensor
- N. 3 halls of Isimbardi Palace
  - Sala Giunta (Fresco by Tiepolo) n. 1 deformation sensors with thermal sensor + n. 1 deformation sensor + n. 2 deformation sensors in bare fiber for fresco wall + n. 2 temperature sensors in bare fiber for fresco wall + n. 1 humidity sensor for fresco wall
- Presidency Room: n. 1 deformation sensor with thermal sensor + n. 1 deformation sensor
- Presidency waiting room n. 1 deformation sensor with thermal sensor + n. 1 deformation sensor

#### Air monitoring and purification

n. 2 environmental sensors at the Cremona School and air purification systems





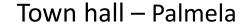
**ESMARTCITY** 

### Pilot Demonstration

Palmela, Setúbal & Sesimbra, Portugal







24 Municipality buildings integrated into the same online monitoring platform



Municipal Library and theatre – "Cineteatro João Mota", Sesimbra

Palmela, Setúbal & Sesimbra, Portugal

#### 24 Buildings:

- 4 public markets
- 3 city halls
- 3 office buildings
- 5 culture houses /cinemas/theatres
- 7 schools and libraries
- 7 public sport halls/ swimming pools

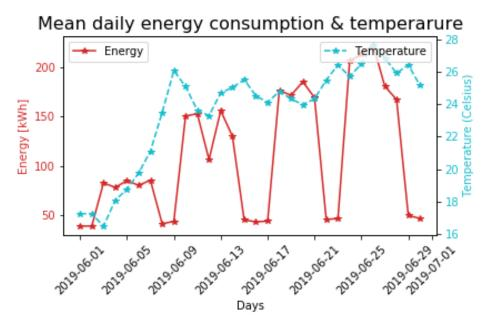
Installation of 24 Smart Energy Metering Systems for energy consumption in 24 public buildings + integration, in the same IT platform, of consumption data for 5 other buildings.



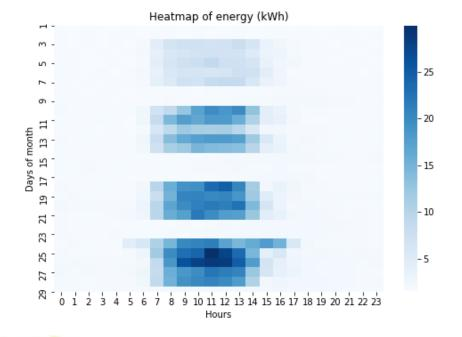
Region of Western Greece, Greece



Messolonghi Pyrgos





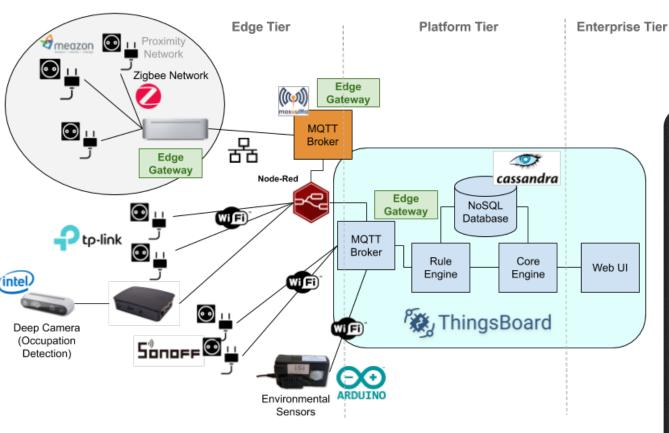


Region of Western Greece, Greece Messolonghi and Pyrgos

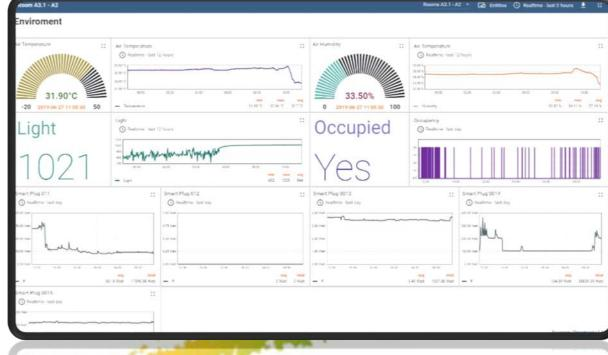
- 14 buildings: 11 public buildings of RWG, 3 schools
- 28 smart energy meters
- Computational and networking infrastructure (servers 1, gateways 15) based on ZigBee
- 6 types variables monitored and analyzed (active power, reactive power, voltage, current, frequency, energy consumption) + with exogenous information such as temperature/humidity
- Real-time monitoring platform.
- Data analysis, heat maps of the energy consumption, comfort level estimation.



Patras Science Park, Greece







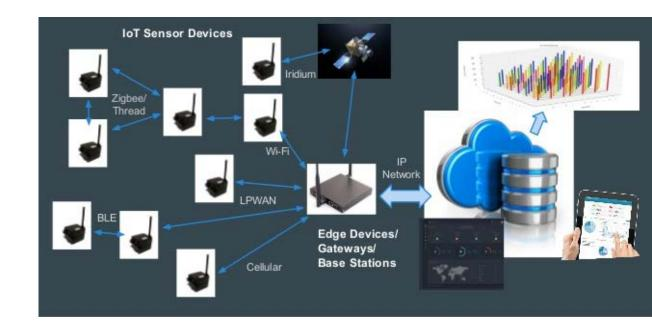
Patras Science Park, Greece

- 300 sqm of research facilities (offices, labs)
- 94 smart IoT devices installed (34 smart plugs, 25 smart switches, 35 sensors)
- Computational and networking infrastructure created (servers 2, embedded systems 65, gateways 3)
- 5 groups of variables monitored and analyzed (power consumption, lighting, humidity, temperature, human presence)
- 1 Al proposed method for energy load profile management



Politecnico di Milano, Italy









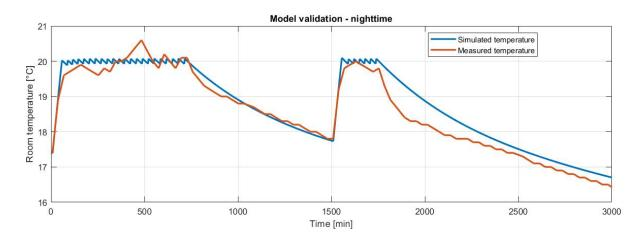
#### Politecnico di Milano, Italy

- 14 monitored and controlled classrooms,
- Subject to an inconstant occupancy profile;
- 1350m2 in rooms and 1150m2 common spaces (volume 26000m3)
- HVAC system:
  - 2 heat pumps + 2 air handling units + solar panels + tank
  - fan coils + radiators + air recycling fans
- IoT thread-based mesh sensor network:
  - Temperature
  - Humidity
  - Presence
  - Air Quality (CO2, VOC)
  - Mini Thermal Camera for people counting





$$\begin{cases} C_{Z}\dot{T}_{Z} = P_{FC} + U_{DISP}(T_{W} - T_{Z}) + \#_{PPL} * P_{INT} + u_{R} * V_{TOT} * c_{p,air} * (T_{air} - T_{Z}) \\ C_{W}\dot{T}_{W} = U_{DISP}(T_{Z} - T_{W}) + U_{DISP}(T_{EXT} - T_{W}) \\ \dot{V}_{CO2} = \#_{PPL} * P_{CO2} - \frac{V_{CO2}}{V_{TOT}} * u_{R} * (nV_{TOT}) \end{cases}$$



#### Energy-side: exploit heat-pumps variable COP

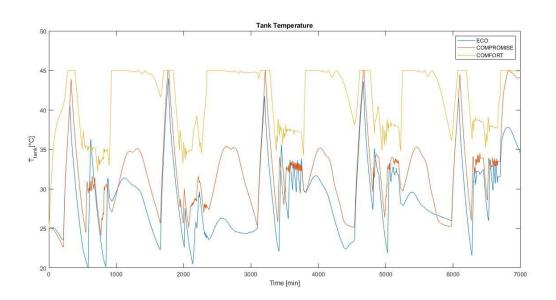
$$sf = p_0 + p_1 * T_{env} + p_2 * T_{env}^2 + p_3 * T_{env}^3$$

$$COP = \frac{sf}{(1 + \frac{T_{tank} - 35}{58.82})}$$

# Non-linear Model Predictive Control (NMPC):

 $\approx$  14,7% Consumption reduction

 $\approx +1,07$  Average COP increase



# Conclusion



#### **Efficiencient buildings**

- The total amount of monitored buildings is 47:
  - 14 Schools;
  - 14 Offices;
  - 2 Libraries;
  - 4 Sport facilities;
  - 3 Swimming pools;
  - 10 Other buildings;
- 3.093 permanent users and are monthly visited by 132.385 persons (pre-COVID...).
- 271 physical variables are monitored.
- A wide variety of technologies tested and documented





#### **Open Challenges**

- Technical challenges
   (realtime communication, application variability, integration needs)
- Involvement challenges
   (Lack of engagement of public administrations, citizens, academia, SME's)
- Smart-city-culture challenges (introduction of ICT practices)

#### Solution

- Enhancement of innovative potential of SMEs
- Green Paper on Innovation Policy Change
- Smart City Protocol





#### Luca Ferrarini

Politecnico di Milano

luca.ferrarini@polimi.it





# Capitalization of MED experiences through Policy Recommendations







Athanasios Kalogeras
Research Director at the
Industrial Systems Institute,
Research Center Athena
Greece



Enhancement of innovative potential of SMEs and Upgraded

Cluster











projected size of

€ 410.80 billion

in 2027

2020 – 2027 at a CAGR of **24,7%** 



**Key Drivers** 

**Public sector initiatives** 





Innovation and Technologies

IoT, Cloud/Edge, Cyber Physical Systems, Digital Twin, Big Data, Al

Source: Grand View Research Inc





### **ESMARTCITY**

60% of global

cities by 2030

population living in

+1,500,000 urban population every **week** 

Cities account for **60% - 80%** of world annual energy needs

**Quest for Environmental Sustainability** 

**Urbanization** 

# Smart City Challenges, Healthcare



**Diversity** 

Security Energy Public administration Democratization

Transport

Water

**Technology** 

Openness of data / infrastructures Standardization Break the silos between domains Data privacy / security

Investment

Pilot projects **Build Operate Transfer Build Operate Manage Build Operate Own** 







# **Esmartcity Capacity Building**

10

Capacity Building for SMEs

Workshops

98 **SMEs** 

involved

6 MED

Countries

#### **Targets**

Transfer knowledge and lessons learnt during pilot testing

Enhance SME capacities to foster Smarter Cities

Help SMEs answer Green Public Procurement calls

Discuss state of the art: open data, IoT, data analytics...

Enhance local innovation ecosystems

Promote SME innovative solutions towards public authorities

Obtain SME feedback

**Involve** SMEs in experimentation and co-creation









# One Datathon

An Innovation
Contest based on
Open Data from
Pilots in Western
Greece aiming at
innovative apps /
services breaking
the silos between

application domains


Esmartcity ISI Living Lab dataset

Esmartcity RWG 14 building dataset

Gaia 3 elementary school dataset

Sense.city initiative dataset







Prize #1: inMyPlace -> Realestate evaluation app utilizing Esmartcity energy consumption data, weather data and sense.city data

# Prize #2: Energy Consumption Prediction

-> Esmartcity energy consumption data

#### **High Impact Prize**:

**SmartSense** -> e-health app utilizing Esmartcity energy consumption data, Gaia data, weather data, patient file data for customized patient notification

10

Mentors

Sponsors

**L1**Supporters

Contestants

**5** Judges









438 **Stakeholders** 

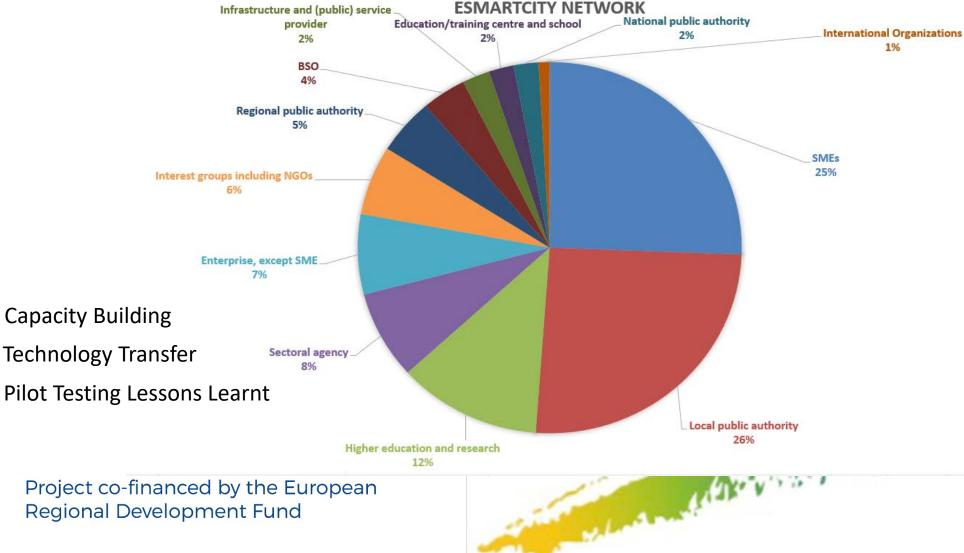
More than

250,000

public

Energy Cluster Upgraded

**Capacity Building** Technology Transfer









# Thank you for your attention











Dr. Maria Makri
Chemical Engineer
Manager of Dept. Technical Applications
of Directorate of Industry, Energy and
Natural Resources
REGION OF WESTERN GREECE









# What about the Green Paper?



- Recorded and systematised knowledge on relevant topics as Digitalization, Open Data and Green Procurement
- Collected good practices from Esmartcity implementation and from around Europe
- Proposals for policy improvement/change in the partner territories existing policies, strategies and structures
- Recommendations for Innovation Policy Change



Translated in local languages of ESMARTCITY partnership for better diffusion











√ valorizing knowledge gained during ESMARTCITY and its pilot results

- ✓ being complementary to the recommendations of the Interreg MED Green Growth Community
- ✓ for Smart Cities, Smart Buildings, Smart Public Lighting, Digitalization, Open Data, Green **Procurement and CE**

√ relevance to UN Sustainable Development Goals and European Cohesion Policy Framework (2021-2027)





















# Policy Recommendations [2/2]

**REGION OF WESTERN GREECE** full of contrast!

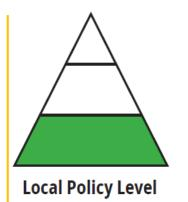
✓ using indications about the *recommendation type* and the *policy level* at which they refer to, as well as using hashtags of key words related with the thematic topic

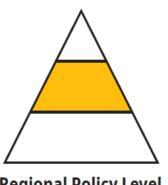


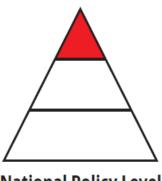












**Regional Policy Level** 

**National Policy Level** 

#### **Recommendations**





### 9 Recommendations





**#1: Open Innovation Platform** 

**#2: Green and Circular Economy** 

#3:Green Smart Public Building and Smart Lighting

**#4: Advance in Digitalization** 

**#5: Innovative Green Products and Services** 

**#6: Green Public Procurement** 

**#7:Life Cycle Costing** 

**#8: Develop Capacities for GPP and LCC** 

**#9: Public Procurement of Innovation and Pre-Commercial** 

**Procurement** 

Translated slides of
recommendations
in greek, portuguese,
spanish, italian,
bosnian,french
and published in
social media






### 9 Recommendations

# How are they presented in Green Paper?

i.e. #3 Inclusion of Green Smart Public Buildings and Smart Public Lighting in national funding schemes, ROPs, RIS3 and local Action Plans



#### **Actors**

National governments, regional governments, local governments, enterprises, business associations, researchers

#### **Expected results**

Greener and
SmarterPublic Buildings
and Lighting
led by Open Data and
innovative applications

**REGION** 

**GREECE** 

OF WESTERN

full of contrast!

Connection with 2021-2027 cohesion policy framework





**PO1 - a smarter Europe – innovative and smart industrial transformation** 

PO2 - a greener, low carbon Europe-clean and fair energy transition, green and blue investment, circular economy, climate adaptation and risk prevention

# 2021-2027 ERDF and CF related Policy Objectives and Specific Objectives

Policy Objective (PO)	Specific Objective (SO)		
	b1	promoting energy efficiency measures	
	b2	promoting renewable energies	
	b3	and storage at rotal rever	E

# Relevant ESMARTCITY Policy Recommendation(s)

Inclusion of Green Smart Public Buildings and Smart Public Lighting in national funding schemes, ROPs, RIS3 and local Action Plans.

Inclusion of Green Smart Public Buildings and Smart Public Lighting in national funding schemes, ROPs, RIS3 and local Action Plans.

who will the state of the state

European













Project co-financed by the European Regional Development Fund

# Smart City Protocol acceptance by regional / local authorities in the partner territories





Gino Verocchi **Project Coordinator** Abruzzo Region Italy





<u>Home</u>

Postcode 1













Resilient territorial policies improve innovation ecosystem and capacities

ecosystems by applying the Smart City concept towards infrastructure deployment and digitalization,







#### **MEMORANDUM OF UNDERSTANDING**

	We kindly ask you to accede to this memorandum by 16th July 2020!			
-	Preamble			
Form	By 2050, two thirds of the world population will be living in cities, consuming over 70% of world energy and emitting just as much greenhouse gases. As city populations grow, the demand for services and			
Name and Family Name	pressure on resources increases. This demand puts a strain on energy, water, waste, mobility and any other services that are essential for city prosperity and sustainability.  A smart city is a place where traditional networks and services are made more efficient with the use of			
Position	<ul> <li>digital and telecommunication technologies for the benefit of its inhabitants and businesses.</li> <li>A smart city goes beyond the use of information and communication technologies (ICT) for better resource use and less emissions. It means striving for sustainability through smarter urban transport</li> </ul>			
	networks, upgraded water supply and waste disposal facilities, and more efficient ways to globally manage the buildings and public lighting.  It also means a more interactive and responsive city administration, safer public spaces and meeting the			
Address *	needs of an ageing population.			
	Reshaping our future Cities			
	To improve Mediteranean City innovation capacity, the Expertein project appared sity innovation			

https://esmartcity.interreg-med.eu/index.php?id=12805





a driver for Regional and Local innovation policies implementation.

Gino Verrocchi
Project Coordinator









## **ROP - Regional Operational Programmes**



#### **EU Regions detailed plans to:**

- set out how money from the European Structural and Investment Funds (ESIF) will be spent in the next Period 2021-27;
- specify which of the 2021-27 Cohesion Policy's 5 Policy Objectives will be addressed through the funding available







### **Esmartcity Policies Recommendations**



**Innovation Policy Changes built on the best practices** and lessons learned

**Addressed to Regional and Local Public Authorites** 

How to reinforce innovation policies and promote

- Resilient economy
- Social cohesion
- **Climate changes**







# Which 2021 2027 ERDF ROP's actions can be improved by the recommended Innovation Policy Changes.

First step: Selection of the most appropriate Intervention Fields enforced by each recommendation

ESMARTCITY Policy Recommendations		EU 2021 2027 Cohesion Policy			
		Policy Obiective		s o	Interv. Fields
		CODE	title	n°	n°
		PO1	Smarter Europe	4	23
		PO2	Greener Europe	7	27
9		PO3	A more connected Europe	4	34
		PO4	A more social Europe	11	43
		PO5	Europe closer to citizens	2	4





Which 2021 2027 ERDF ROP's actions can be improved by the recommended Innovation Policy Changes.

Second step:

Individuated		Country's Investment Guidance on Cohesion Policy Fundin		
Intervention fields		<b>Investment Priority</b>	ROP Specific Actions	







Partner country	Policy Reccom	<b>ROP Actions</b>
	n°	n°
Greece	4	11
Italy	5	15
France	4	9
Spain	5	15
Portugal	5	11







## Ευχαριστω για την προσοχη σας

## Thanks for your attention



# Green Growth in the MED area and the resilience of territories





Mercè Boy-Roura,
EU Project Manager at BETA Tech.
Center / UVic-UCC
Interreg MED Green Growth coordinator









# Union for the Mediterranean Union pour la Méditerranée الإتحاد من أجل المتوسط

# Green Growth in the MED area and the resilience of territories

16/July/2020





#### RESILIENT OF TERRITORIES

#### **Challenges in MED territories:**

Climate change and environmental protection

Food security

Demographic pressure & urbanization

Inclusivity

THE MED

COMMUNITY

Territorial governance

Resilience to crises









MILLION

EURO

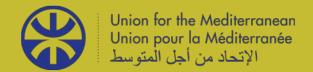
BUDGET

#### WHO WE ARE

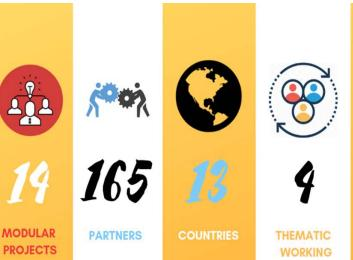
#### **Interreg MED Green Growth community**

A thematic **community** of 14 projects promoting a **sustainable development** in the **Mediterranean** by enhancing cross-sectoral **innovation** practices through an integrated and territorially-based cooperation approach.

The Union for the Mediterranean (UfM) labelled the Green Growth Community in October 2019, acknowledging its potential to support the transition to a green and circular economy and to deliver concrete benefits to the citizens of the Mediterranean region.









GROUPS

#### WHAT WE DO

- Support communication activities and promotion of projects;
- Organise events to create synergies among projects and identify opportunities;
- Increase transferring and replication potential of results at other territories;
- Promote capitalization of results at policy level among different interest groups at the European and Mediterranean levels

















Cities account for 55% of world population projected to 68% by 2050. Urban areas account for 60% to 80% of global energy consumption / CO2 emissions. It is therefore necessary to make cities more sustainable, "smarter". However, smart cities are far from being the rule in the Mediterranean basin.

Faced with that reality, ESMARTCITY project is working to improve the innovation capacity of the cities in the Mediterranean region by creating innovative ecosystems involving citizens, business, research centres and public authorities.

The project is conducting pilot tests related to intelligent districts, smarter energy and smarter lighting in 7 countries. Lessons learnt result in a Green Paper on Innovation Policy Change creating a long-lasting effect in the Interreg MED area.





€ 2,500,000,00€



10 partners

01.02.2018 31.07.2020



Access to publication



#### **THEMATIC AREAS**











AGROFOOD

**ECO-INNOVATION** 

**SMART CITIES** 

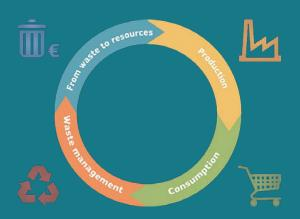
WASTE MANAGEMENT

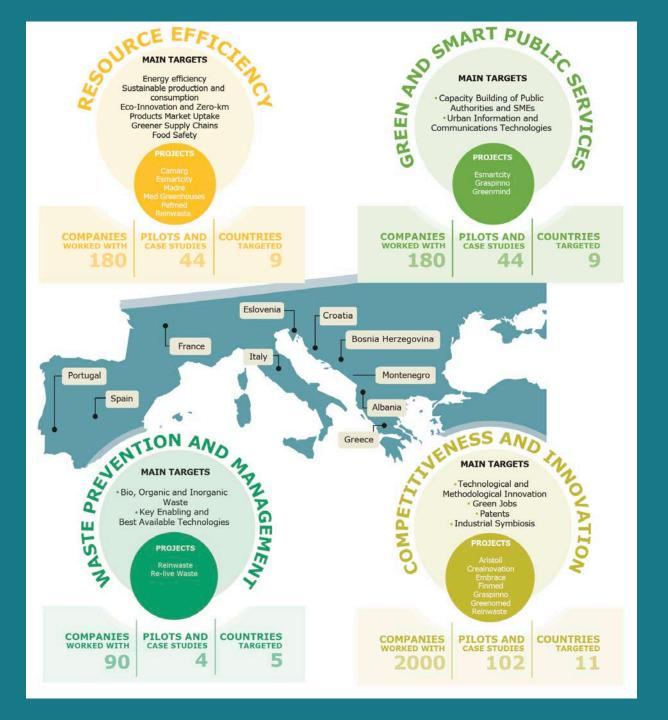
GREEN GROWTH FINANCE





# THEMATIC WORKING GROUPS ON CIRCULAR ECONOMY







#### **POLICY OUTCOMES**

#### **Interreg MED Green Growth community**


The **Thematic Working Groups** represented the main context for the synthetisation and capitalisation of the main outcomes of the 14 modular projects that allowed the creation of 4 **policy initiatives**:

- White papers
- Policy recommendations
- Legal recommendations
- MED Green Growth book

https://interregmedgreengrowth.eu/

THE MED
GREEN GROWTH









# White Paper #2: Towards Circular Towns and Cities

<u>Objective:</u> Promoting Green and Smart Public Services within Mediterranean Municipalities to move towards a CE

#### **Challenges addressed:**

- Limited integration between environmental and economic criteria in public procurement
- Need for enhanced capacities among private actors related to eco-innovation and green energy to participate in green e-tenders
- Lack of mobility data at the city level due to a reluctance toward data sharing and high costs for data aggregation and management.

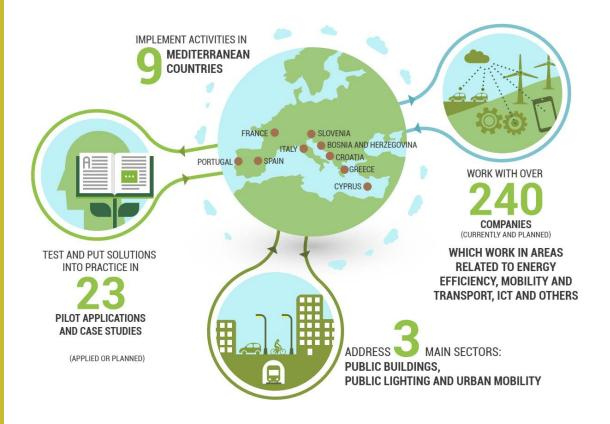
#### Solutions provided:

- An electronic platform that integrates and standardises three existing tools for green public procurement management
- The promotion of open data and infrastructures as a way to help cities address challenges to maintenance and upgrading
- The promotion of "green and smart mobility" as an industry with high growth potential and the ability to drive economic development.



#### **Modular Projects (Green Growth Community)**

GREEN MIND, ESMART CITY, GRASPINNO







#### **NEXT STEPS**

- Reinforce the collaboration across value chains to maximize the capitalization of experiences for a more innovative and environmentally-friendly business sector (trainings, business forums, learning visits, etc.)
- Facilitate the creation of multi-stakeholder shared actions plans promoting the transfer of concrete results into policy framework (regional workshops, policy papers, advocacy activities, etc.)
- Achieve maximum geographical coverage of territories and actors in the Mediterranean region, including the southern shore of the Mediterranean (collaboration with UfM and other initiatives such as SwitchMED, WES, The Next Society, etc.).



#### https://interregmedgreengrowth.eu/



#### Follow us on:



@MED\_GreenGrowth



#### Partners:















#### **Interreg MED Green Growth community coordinator**

BETA Technological Center
University of Vic – Central University of Catalonia (UVic-UCC)



Mercè Boy Roura

merce.boy@uvic.cat



# Financing opportunities in the Mediterranean 2021-2027





Ludivine Lavoine Interreg Med Joint Secretariat







# Interreg Med Programme 2014-2020



•13 countries : 10 EU MS + 3

IPA countries

•TOTAL including national co-

financing ≈ 276 M€

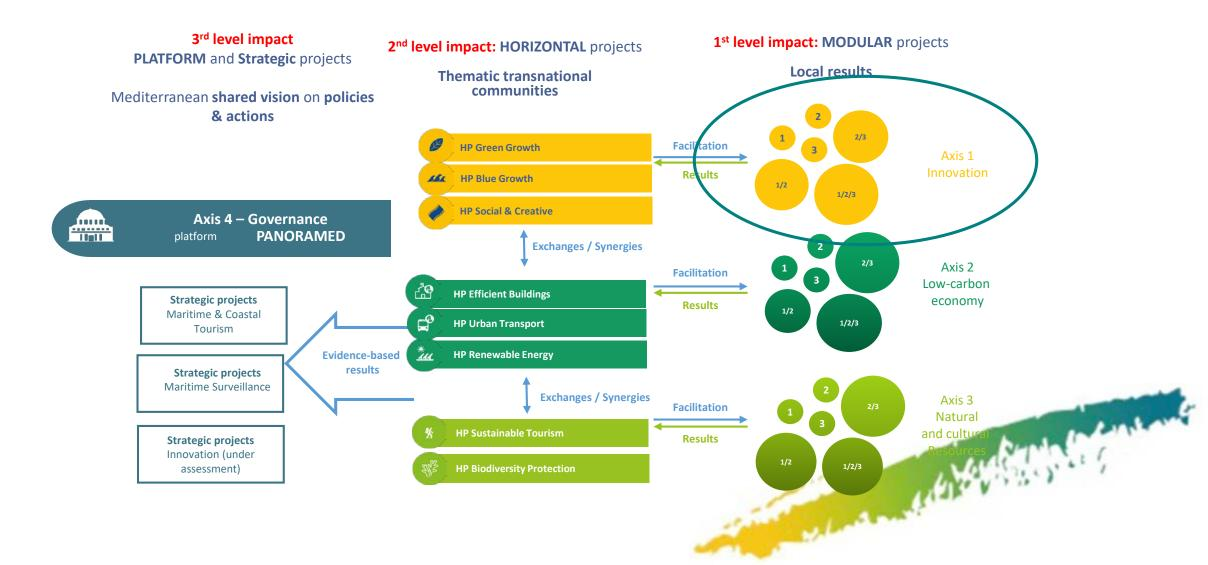
•ERDF funds: ≈ 224 M€

•IPA funds: ≈ 9 M€

- Public and private actors (SMEs)
- Co-financing rate between 50% and 85%

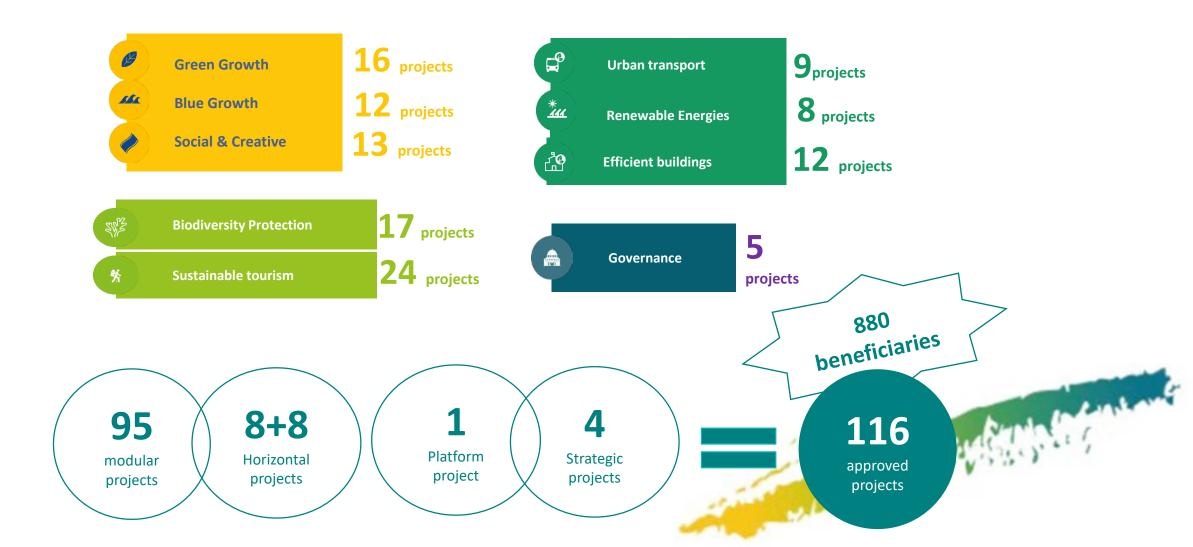


# Interreg MED Programme Architecture



# Approved projects so far





# Complementarity as key word of 2014-2020 period







# 2021-2027 in the Mediterranean area





# 2021-2027 key concepts:

### climate change /impact / Mediterranean resources/ sustainable growth/ citizens

climate friendly economy

competitive innovation ecosystem

efficient resources use and management

circular economy sectors

green infrastructures,

Restoration of polluted/overused environment

adaptation and resilience


connection of urban and hinterland areas

planning and financing for climate change

connectivity of natural ecosystems

resilience of natural habitats

Prevention of environmental risk





### 2021-27 orientations for Med area

PO 1: a smarter Europe by promoting innovative and smart economic transformation

PO 2 "a greener, low-carbon Europe by promoting clean and fair energy transition, green and blue investment, the circular economy, climate adaptation and risk prevention and management"





# 2021-27 Programme architecture

#### 3 levels of actions:

 Programme Governance: Crosscutting (multilevel governance): whole main MED area

Project's governance : Horizontal projects

Territorial governance : Modular projects









Ludivine LAVOINE
Financial officer / Responsable financier
Interreg MED Programme - Joint Secretariat
Tel.: +33.(0)4.88736362

Mail: <u>llavoine@maregionsud.fr</u> <u>www.interreg-med.eu</u>



# 2<sup>nd</sup> part this afternoon...





14:00 - Economy, Green Deal and Digital Age: Prepare your territory, university and industry for Europe's top 3 priorities for 2021-2027



15:30 - BtoB meetings with the Euro-Mediterranean Smart City ecosystem

# THANK YOU

























